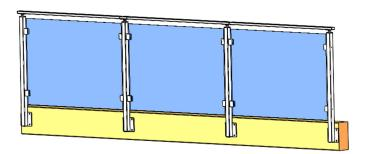


OFFICIAL TEST REPORT

(FBC, IBC: 2012, 2015, 2018, ANSI Z97.1, ASTM E2353 - E2358)



February 5, 2020

Report Number: Viewrail-04-2020

Manufacturer: Viewrail

Test Location: 2436 Dierdorf Road

Goshen, IN 46526

Product Under Test: Side Mount Post-

Universal Top

Test Witnessed By: Michael Hudson, P.E.

JJ. Johnson (Manufacturer)

The Side Mount Post-Universal Top Glass Railing System is an interior glass rail/ guard/balustrade assembly with full view glazing in-fill that is edge clamped.

Notes

This report does not purport to address all possible impact and load cases that could result in railing system or glazing failure. If additional load or impact case testing is required by the qualified licensed engineer, please contact the Manufacturer.


For external installations the wind loads and glass stress must be calculated and accounted for by a qualified licensed engineer in charge of the fixed work. Further, If the system will be installed in exterior locations, corrosion and deterioration testing is required.

The test results herein are intended to assist a qualified licensed engineer in developing a code compliant guard that meets the applicable requirements of 2012, 2015, and 2018 International Building Code and state codes adopted from the IBC codes. This report is not intended to demonstrate the code compliance of an installation but is only to be utilized by the qualified licensed engineer in charge in analyzing the glass stresses and anchorage.

Report Number: Viewrail-04-2020 Rev 01 [Feb 21, 2020] Page **1** of **25**



Signature Page



Michael Hudson, PE 1725 Unicoi Road Nashville, NC 27856 252-382-1884 mhudson.bsme@yahoo.com



Referenced Codes and Standards



ASTM International

E2353 - 16	Standard Test Methods for Performance of Glazing in Permanent Railing Systems, Guards, and Balustrades ¹
E935 – 13 ^{ε1}	Standard Test Methods for Performance of Permanent Metal Railing Systems and Rails for Buildings ²
E2358 - 17	Standard Specification for Performance of Glazing in Permanent Railing Systems, Guards, and Balustrades ⁴
E2025 – 99	Standard Test Method for Evaluating Fenestration Components and Assemblies for Resistance to Impact Energies ³

- 1. This standard is issued under the fixed designation E2353; the number immediately following the designation indicates the year of original adoption or, in the case of revision, the year of last revision. A number in parentheses indicates the year of last reapproval. A superscript epsilon (') indicates an editorial change since the last revision or reapproval. Current edition approved Feb. 15, 2016. Published March 2016. Originally approved in 2004. Last previous edition approved in 2014 as E2353 14. DOI:10.1520/E2353-16.
- 2. This standard is issued under the fixed designation E935; the number immediately following the designation indicates the year of original adoption or, in the case of revision, the year of last revision. A number in parentheses indicates the year of last reapproval. A superscript epsilon (') indicates an editorial change since the last revision or reapproval.
 - ει NOTE—Section 1.2 was editorially revised in October 2013.
- 3. This standard is issued under the fixed designation E2025; the number immediately following the designation indicates the year of original adoption or, in the case of revision, the year of last revision. A number in parentheses indicates the year of last reapproval. A superscript epsilon (') indicates an editorial change since the last revision or reapproval.

(Reapproved2006)

NOTICE: This standard has been withdrawn, however other active standards still reference this standard.

4. This standard is issued under the fixed designation E2358; the number immediately following the designation indicates the year of original adoption or, in the case of revision, the year of last revision. A number in parentheses indicates the year of last reapproval. A superscript epsilon (*) indicates an editorial change since the last revision or reapproval. This specification is under the jurisdiction of ASTM Committee E06 on Performance of Buildings and is the direct responsibility of Subcommittee E06.56 on Performance of Railing Systems and Glass for Floors and Stairs. Current edition approved Aug. 1, 2017. Published September 2017. Originally approved in 2004. Last previous edition approved in 2010 as E2358 – 04(2010). DOI: 10.1520/E2358-17.



American National Standards Institute

Z97.1-2015 For safety glazing materials used in buildings –safety performance specifications and methods of test



Consumer Product Safety Commission

16 CFR Ch. II (1-1-12 Edition)

Part 1201 – Safety Standard for Architectural Glazing Materials



International Code Council

2018, 2015, and 2012 International Building Code® (IBC) 2018, 2015, and 2012 International Residential Code® (IRC)

Report Number: Viewrail-04-2020 Rev 01 [Feb 21, 2020] Page **3** of **25**



Railing System Components and Hardware

Glazing Material

Manufacturer: ViewRail – Goshen, Indiana

Overall Glazing Thickness: ½" (Nominal)

Glazing Type: Tempered Transparent Glass (TTG)

Thickness Standard: ASTM C1036

CPSC 16 CFR Part 1201 Category: II¹
ANSI 297.1 Class: A¹

Glazing material has been tested and shown to meet the following minimum material requirements:

Category II (CPSC 16 CFR Part 1201)

Class A (ANSI Z97.1 Class)

As required by:

Section 2407.1 of IBC (2018, 2015, 2012) Section R308.4 of IRC (2018, 2015, 2012)

Section 3.3.1 of ICC-ES AC439

Substitution Note: In accordance with ASTM E2358-17, section 8:

8. Permissible Variations and Substitutions:

8.2 Laminated glass shall be permitted to be substituted for tempered glass provided the structural loads (frame loads) are met and the nominal thickness is achieved with a minimum interlayer capable of passing ANSI Z97.1 Class A.

Components and Hardware

Component and assembly drawings contained in Appendix B. The glass rail, guard, and balustrade assembly was installed in the test fixture in accordance with the manufacturers written installation instructions as contained in Appendix C. All test specimens were conditioned as required by ASTM E2353-16 prior to testing.

Substitution Note: In accordance with ASTM E2358-17, section 8

8. Permissible Variations and Substitutions:

8.4 Larger systems shall qualify smaller systems provided there is no change to the attachment, anchoring or any other property that would decrease the structural performance of the system.

The unit under test is the largest of the Side Mount Universal Top railing system; therefore smaller systems are qualified under the testing contained in this report. Further, the material of construction for the unit under test is aluminum, thereby qualifying other materials of construction that do not decrease the structural performance of the system including but not limited to 2205 and 304 stainless steel.

Report Number: Viewrail-04-2020 Rev 01 [Feb 21, 2020] Page **4** of **25**

¹ Intertek Test Report Number K1004.02-119-37 (See Appendix A)



ASTM System Classification

The Side Mount Post-Universal Top railing system has a classification of Type III (FIG 5b) system as defined by ASTM E2358-17

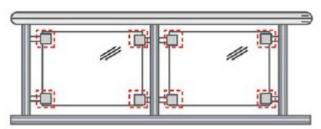


FIG. 5 b Type III: Edge Clamping Glazing System—Glazing as Infill (continued)

Instrumentation

Equipment Description	Manufacturer	Model/Part Number
Load Cell	Zemic	H3-C3-1.5t-3B
Digital Readout	Scientific Industries	FB 10k
Laser Deflection Sensor	Keyence	IL-300
Actuator	McMaster-Carr	6211K74

Note

All test instruments were calibrated and are traceable to the International System of Units (SI) through the National Institute of Standards and Technology (NIST) or another National Measurement Institute or through consensus standards. ViewRail calibration providers meet the requirements of ISO 17025:2005.



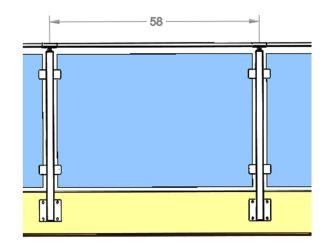
Testing Preparation

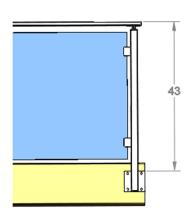
Test Sequence (All tests performed on a single specimen in the order specified by ASTM E2353-16 and ASTM E935-13)

- 1. Infill Load Test
 - a. Vertical Edge of Center Lite
 - i. 4" x 4"
 - ii. 12" x 12"
 - b. Top Horizontal Edge of Center Lite
 - i. 4" x 4"
 - ii. 12" x 12"
- 2. Concentrated Load Test
 - a. Horizontal
 - i. Mid-Span of Handrail
 - b. Vertical
 - i. Three Lite Configuration
 - ii. Two Lite Configuration (Center Lite Removed)

Calculated Permissible Deflection

Permissible deflection under load per ASTM 2358-17 calculated under worst case conditions (lowest h or l value):





Horizontal Load Applied at Rail Mid-Span **h/24 + I/96** (43"/24 + 58"/96) 1.79" + 0.60" 2.4"

Maximum Permissible Deflection

Load Applied at the Line of Vertical Support **h/12** 43"/12 3.6"

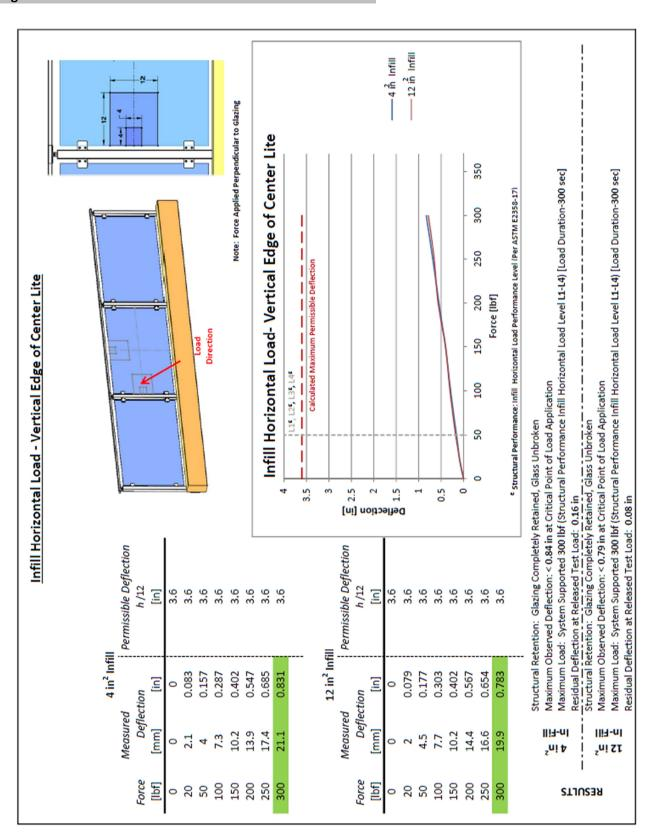
Maximum Permissible Deflection

Vertical Load Applied at Rail Mid-Span

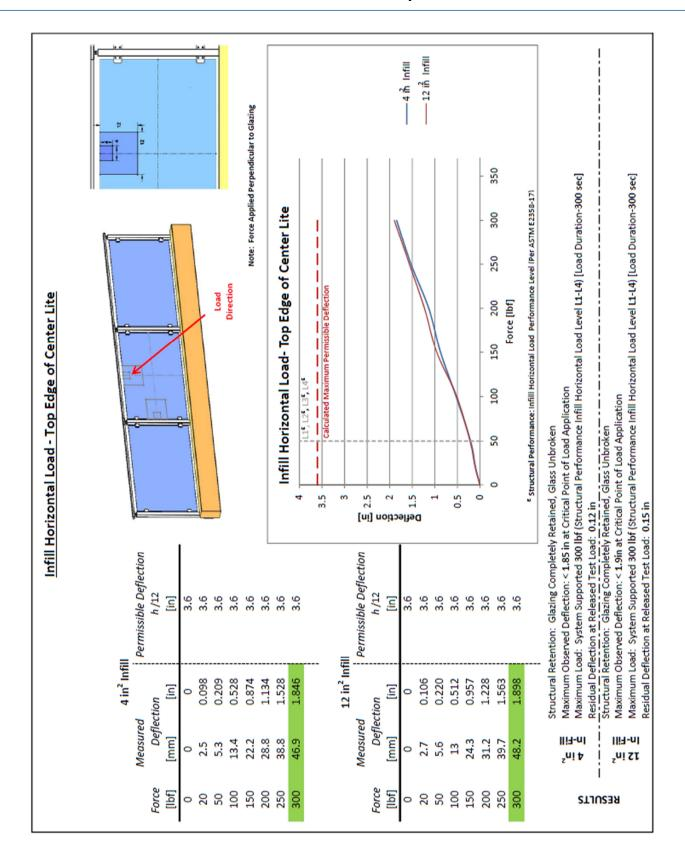
//96 58"/96 0.6"



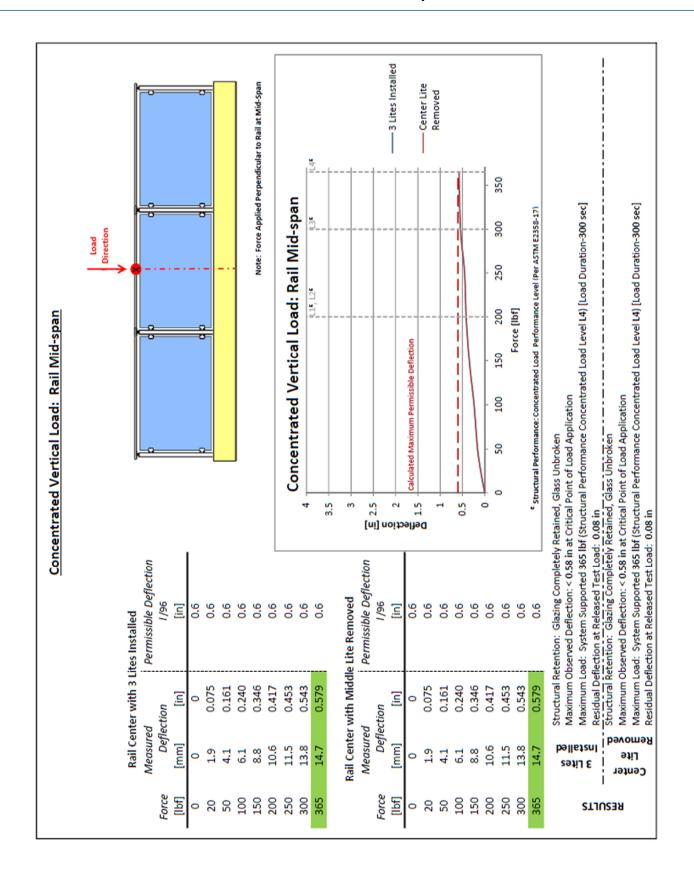
Testing: Results



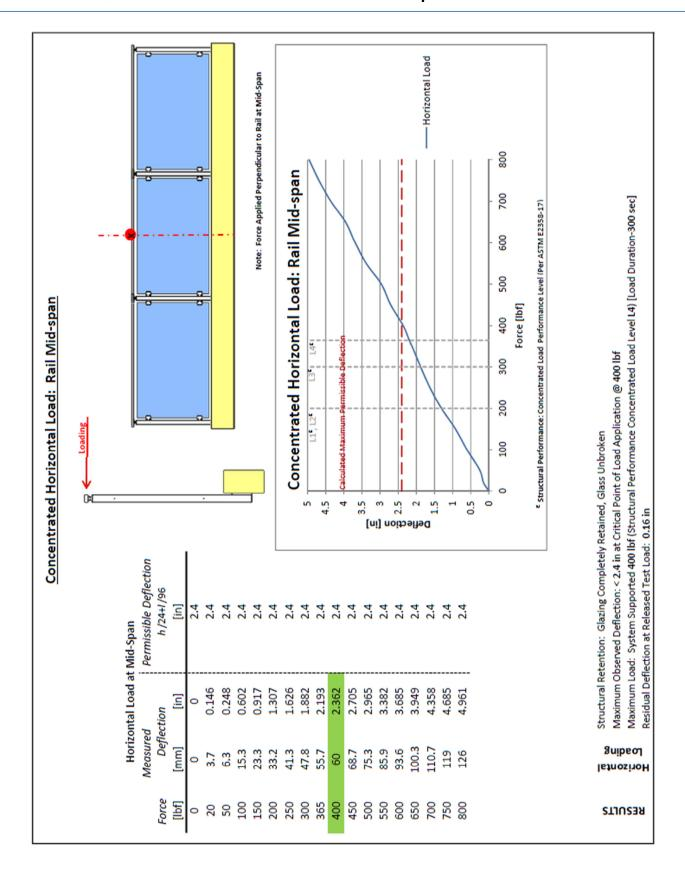














Appendix A - Glazing Impact Test Report



VIEWRAIL **TEST REPORT**

SCOPE OF WORK

IMPACT TESTING ON TEMPERED TRANSPARENT SAFETY GLAZING MATERIAL

REPORT NUMBER

K1004.02-119-37

TEST DATE(S)

08/28/19

ISSUE DATE

09/03/19

PAGES

5

DOCUMENT CONTROL NUMBER

RT-R-AMER-Test-2881 (02/25/19)

© 2017 INTERTEK







130 Derry Court York, Pennsylvania 17406

Telephone: 717-764-7700 Facsimile: 717-764-4129 www.intertek.com/building

TEST REPORT FOR VIEWRAIL Report No.: K1004.02-119-37

Date: 09/03/19

REPORT ISSUED TO

VIEWRAIL 1755 Ardmore Court Goshen, Indiana 46526

SECTION 1

SCOPE

Intertek Building & Construction (B&C) was contracted by Viewrail - Goshen, Indiana to perform safety glazing impact testing in accordance with ANSI Z97.1, CAN/CGSB 12.1, and CPSC 16 CFR 1201 on tempered transparent glass. Results obtained are tested values and were secured by using the designated test methods. Testing was conducted at the Intertek B&C test facility in York, Pennsylvania.

This report does not constitute certification of this product nor an opinion or endorsement by this laboratory. Intertek will service this report for the entire test record retention period. The test record retention period ends four years after the test date. Test records, such as detailed drawings, datasheets, representative samples of test specimens, or other pertinent project documentation, will be retained for the entire test record retention period.

SECTION 2

SUMMARY OF TEST RESULTS

SPECIMEN NUMBER	1	2	3	4
IMPACT TEST RESULTS	Pass	Pass	Pass	Pass
THICKNESS COMPLIANCE	Pass	Pass	Pass	Pass

For INTERTEK B&C: COMPLETED BY:

tmw:vtm/aas

Lead Technician

Trid M Will AM

SIGNATURE:

DATE: 09/03/19

Todd M. Wilt

Virgal T. Mickley, Jr., P.E.
Senior Staff Engineer

SIGNATURE:

DATE:

09/03/19



2019.09.04 10:20:13 -04'00"

This report is for the exclusive use of Intertek's Client and is provided pursuant to the agreement between Intertek and its Client. Intertek's responsibility and liability are limited to the terms and conditions of the agreement. Intertek assumes no liability to any party, other than to the Client in accordance with the agreement, for any loss, expense or damage occasioned by the use of this report. Only the Client is authorized to permit copying or distribution of this report and then only in its entirety. Any use of the Intertek name or one of its marks for the sale or advertisement of the tested material, product or service must first be approved in writing by Intertek. The observations and test results in this report are relevant only to the sample(s) tested. This report by itself does not imply that the material, product, or service is or has ever been under an Intertek certification program.



Version: 02/25/19 Page 2 of 5 RT-R-AMER-Test-2881





130 Derry Court York, Pennsylvania 17406

Telephone: 717-764-7700 Facsimile: 717-764-4129 www.intertek.com/buildine

TEST REPORT FOR VIEWRAIL Report No.: K1004.02-119-37 Date: 09/03/19

SECTION 3

TEST METHODS

The specimens were evaluated in accordance with the following:

ANSI Z97.1-2015, For safety glazing materials used in buildings - safety performance specifications and methods of test, American National Standard

CAN/CGSB 12.1-2017, Safety Glazing, National Standard of Canada

CPSC 16 CFR 1201, Safety Standard for Architectural Glazing Materials, Consumer Product Safety Commission (Version: 2012; Source: 42 FR 1441, Jan. 16, 1977)

SECTION 4

MATERIAL SOURCE

Test samples were obtained from the manufacturer. The specimens were received on 08/23/19, in good condition and suitable for testing unless noted otherwise.

SECTION 5

SAMPLE RETENTION

All test specimens were destroyed by test or by personnel and have been disposed of as trash. Representative sections of the samples will be retained for up to 30 days from the date of report issuance. After 30 days, representative samples will be automatically discarded.

SECTION 6

LIST OF OFFICIAL OBSERVERS

NAME	COMPANY
Todd M. Wilt	Intertek B&C

Version: 02/25/19 Page 3 of 5 RT-R-AMER-Test-2881





130 Derry Court York, Pennsylvania 17406

Telephone: 717-764-7700 Facsimile: 717-764-4129 www.intertek.com/building

TEST REPORT FOR VIEWRAIL

Report No.: K1004.02-119-37

Date: 09/03/19

SECTION 7

TEST PROCEDURE

Overview

All specimens were impacted once from the select drop height unless noted otherwise. Specimens which were not broken after impact from the designated drop height were broken in accordance with the Center Punch Fragmentation Test per ANSI Z97.1-2015.

Drop Height Classification

All specimens were impacted once from a drop height of 48 inches.

DROP HEIGHT CLASSIFICATION				
ANSI	CGSB	CPSC	DROP HEIGHT	
Class A	Class A	Category II	48 in.	

SECTION 8

TEST SPECIMEN DESCRIPTION

Manufacturer: Viewrail - Goshen, Indiana Glazing Product Designation: Prototype Overall Glazing Thickness: 1/2" (nominal) Glazing Type: Tempered Transparent Glass (TTG) Sample Dimensions: Impact: 34" wide x 76" high (±1/8")

Size Classification: Unlimited Thickness Standard: ASTM C1036

SECTION 9

TEST RESULTS

Lab Temperature: 71°F

Duration of Pre-Conditioning @ 65 - 85°F: 24 Hours

Impact Test Results

SPECIMEN NUMBER	THICKNESS (inches)	TEST RESULTS (grams)	CENTER PUNCH (YES/NO)	ACCEPTANCE CRITERIA (grams)	RESULT (PASS/FAIL)
1	0.498	23	Yes	205	Pass
2	0.500	31	Yes	206	Pass
3	0.499	25	Yes	206	Pass
4	0.500	22	Yes	206	Pass

Acceptance Criteria: The 10 largest crack-free particles collected after specimen breakage shall weigh no more than 10 sq. in. of the original specimen.

Version: 02/25/19 Page 4 of 5 RT-R-AMER-Test-2881





130 Derry Court York, Pennsylvania 17406

Telephone: 717-764-7700 Facsimile: 717-764-4129 www.intertek.com/building

TEST REPORT FOR VIEWRAIL Report No.: K1004.02-119-37

Date: 09/03/19

SECTION 10

CONCLUSION

The specimens meet the test requirements of the referenced standards for the size classification listed

SECTION 11

REVISION LOG

	DATE	PAGES	REVISION	
0	09/03/19	N/A	Original Report Issue	

Version: 02/25/19 Page 5 of 5 RT-R-AMER-Test-2881



